MetroLink Task Force Incident Report

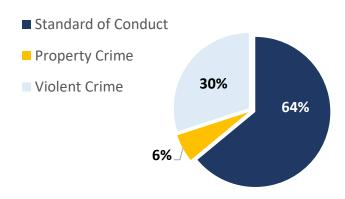
Quarter 4

(Oct – Dec 2021)

MetroLink Task Force Summary

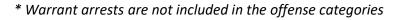
Task Force Incidents		
	2020	2021
Quarter 1	206	139
Quarter 2	68	143
Quarter 3	128	153
Quarter 4	103	166

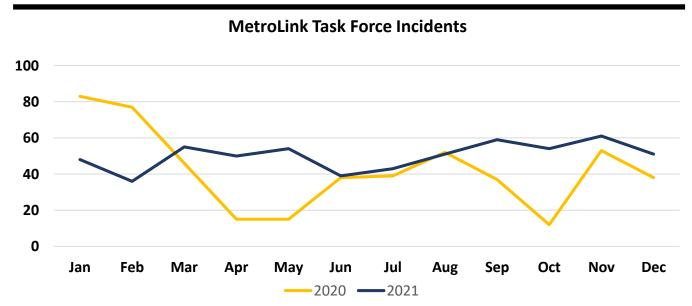
- MetroLink boardings increased 14%
- Incidents per MetroLink boarding is .00011
 11 incidents per 100,000 boardings
- The majority (66%) of incident reports were self-initiated and generated by proactive policing.



Offense Types*

- Over a third (37%) of Task Force Incidents were warrant arrest, likely the result of proactivity and the removal of know offenders from the system.
- Weapon violations account for 17% of the violent offense types. Likely the result of pro-active initiatives targeting known 'hot-spots.'
- The majority of standard of conduct offenses are trespassing and drug violations.



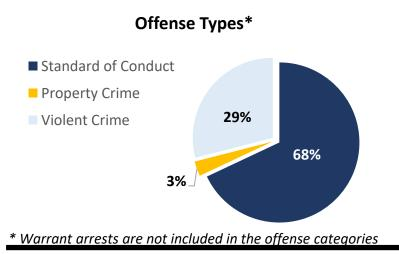


These are unofficial incident-based statistics, please contact the individual police departments for official data

St. Louis County Police Department

St. Louis County Incidents		
	2020	2021
Quarter 1	111	84
Quarter 2	18	91
Quarter 3	76	92
Quarter 4	63	73

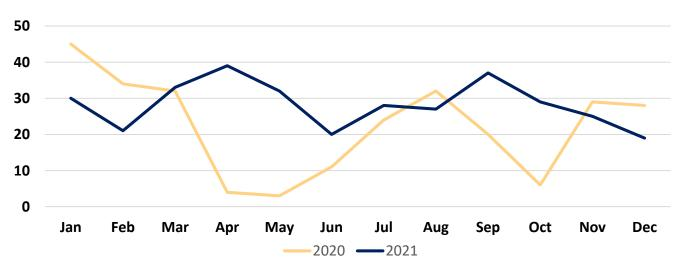
- St. Louis County MetroLink boardings increased 13%
- Incident per MetroLink boarding is .00013
 - 13 incidents per 100,000 MetroLink Boardings



POLICE STATE AND ADD POLICE POLICE

Incidents by Station

MetroLink Station	2020	2021
Shrewsbury	2	1
Sunnen		
Maplewood	1	2
Brentwood	1	1
Richmond Heights	1	1
Clayton	3	1
Forsyth	1	
U-City/Big Bend	1	1
Skinker		
Forest Park		
Lambert Main	1	1
Lambert East		
North Hanley	36	49
UMSL North	3	1
UMSL South		1
Rock Road	12	9
Wellston	1	4
Delmar Loop		1
Total	63	73



St. Louis County Incidents

St. Louis Metropolitan Police Department

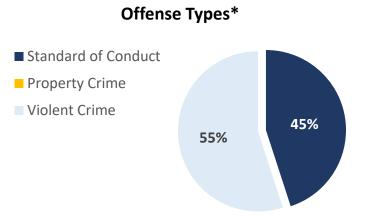
St. Louis City Incidents		
	2020	2021
Quarter 1	36	21
Quarter 2	22	10
Quarter 3	15	20
Quarter 4	19	10



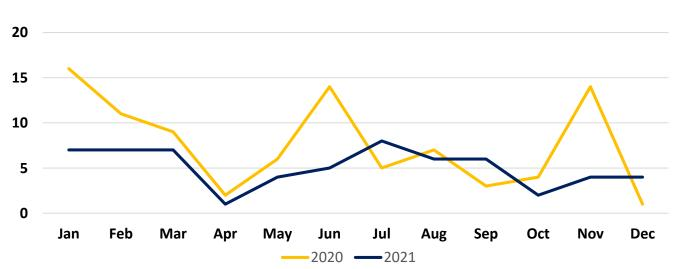
Incidents by Station

MetroLink Station	2020	2021
Shrewsbury		1
Skinker		1
Delmar Loop	1	1
Forest Park	2	1
Central West End		
Cortex	2	2
Grand	3	
Union Station	1	
Civic Center	6	4
Stadium		
8 th & Pine	2	
Convention Center		
Landing		
Total	17	10

- St. Louis City MetroLink boardings increased 17%
- Incident per MetroLink boarding is .00002
 - 2 incidents per 100,000 MetroLink Boardings



* Warrant arrests are not included in the offense categories

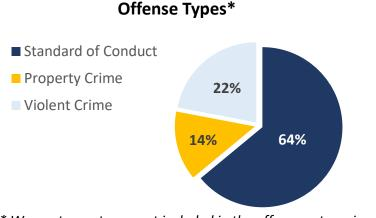


St. Louis City Incidents

St. Clair County Sheriff's Department

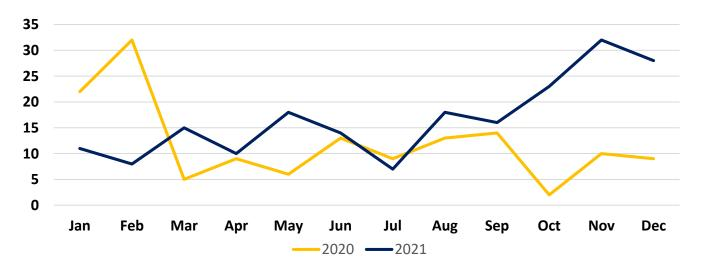
St. Clair County Incidents		
	2020	2021
Quarter 1	59	34
Quarter 2	28	42
Quarter 3	36	41
Quarter 4	21	83

- St. Clair County MetroLink boardings increased 12%
- Incident per MetroLink boarding is .00024
 24 incidents per 100,000 MetroLink Boardings
- > Nearly 60% of the incidents in Q4 were warrant arrests



* Warrant arrests are not included in the offense categories

St. Clair County Incidents



Incidents by Station

MetroLink Station	2020	2021
East Riverfront		4
5 th & Missouri	4	13
Emerson Park	4	16
Jackie Joyner-Kersee		3
Washington Park	1	11
Fairview Heights	9	25
Memorial Hospital	1	1
Swansea		2
Belleville		6
College		1
Shiloh-Scott	2	1
Alignment		
Total	21	83

Definitions

Incident: an event where one or more offenses are committed by the same offender(s) at the same time & location

Incident Report: unofficial documentation of a security-related incident, completed by officers on the MetroLink Task Force; not the official crime report

Offense: criminal offense(s) that occur during an incident

Offense Types:

Standard of Conduct Violations: crimes that are less serious, but that profoundly affect passengers' perception of security and that consume a disproportionate amount of time and resources available to transit police and security forces (e.g., curfew & loitering laws, disorderly conduct, fare evasion, drug abuse violations, driving under the influence, drunkenness, sex offenses, trespassing)

Property Crimes: crimes that involve the property of the transit agency or the personal property of passengers & employees property (e.g., arson, burglary, larceny/theft, motor vehicle theft, vandalism)

Violent Crimes: all crimes that passengers/employees generally consider a potential threat to their personal safety (e.g., assault, homicide, rape, robbery, suicide/attempted suicide, weapons violation)

Proactive Policing: police work that deters crime, reduces disorder, reduces fear of crime, or remedies specific concerns in a given area; police action that occurs before a crime is committed

Incident / Offense Example

Police respond to a call for trespassing on the MetroLink alignment and discover the offender is in possession of drugs.

Incident(s)	1
Offense(s)	2
	Trespassing
	Drug Possession



Submitted by:

Kevin Scott General Manager of Security

These are unofficial incident-based statistics, please contact the individual police departments for official data